

Minfos 6.0.2
Release Notes

August 2020

Contents

Enhancements 1
ePrescribing1
Pharmacist Check Screen Copy of eScript display1
eScript Details screen2
eScript Privacy Notice4
HPI-O check when dispensing an eScripts4
Copy of ePrescription Report5
WA pharmacies – Verification of Script Authenticity automatically set for eScripts
SA pharmacies – Patient address is required for eScripts
QLD pharmacies – How to manage 'invalid ePrescriptions' 5
NSW & TAS pharmacies - 6 month expiry date on the Repeat Authorisation Form for S4D items
New Dispense configuration for negative stock on hand9
Resolved issues
Dispense
eScripts can be dispensed when the 'Always Blank Initial Prompt' is enabled in Dispense Configuration
The Safety Net Contribution will record correctly for a CTG patient when you tab through the Dispense Form
A Podiatrist with a Reg No. longer than seven digits can be selected in Dispense
Dispense will no longer print out '1' label when you enter '0' in the "How many labels do you need?" prompt
In some scenarios, scripts downloaded from a PDS have no Government Code resulting in a PBS Rejection of R53 – The item code provided is invalid. The drug will have to be re-selected manually to fix this error. This has now been resolved and scripts will download with the correct Government Code 10
Stock Manager
Minfos will not select the highlighted business when you cancel out of Business Maintenance
Minfos checks Optimal Stock to order against the current stock on hand when generating an order under TerryWhite Chemmart Buy Better program 10
Order Maintenance generates for the TerryWhite Chemmart Buy Better program where the main Business code is not 001

	Buying Deal Information for the TerryWhite Chemmart Buy Better program are	е
	displayed correctly after a filter has been applied	10
Pı	romotions	10
	Further improvements have been made to Create Order from a Promotion to	
	ensure that all products are included in the order	10
P	acking	11
	Blister pack foils will no longer print non-packed items multiple times when	
	printing for more than one week	11
R	obotics	11
	Minfos sends the alternate barcodes to the robotic dispensing system to be	
	delivered when the primary barcode is out of stock	11

© Minfos 2020 / Minfos 6.0.2

Enhancements

Dispense

ePrescribing

Previous versions of Minfos met the Fast Track ePrescribing requirements released early to help protect people most at-risk from exposure to COVID-19. Fast Track ePrescribing will no longer be conformant with the Department of Health requirements from 30 September 2020. This version of Minfos, 6.0.2, meets full ePrescribing requirements.

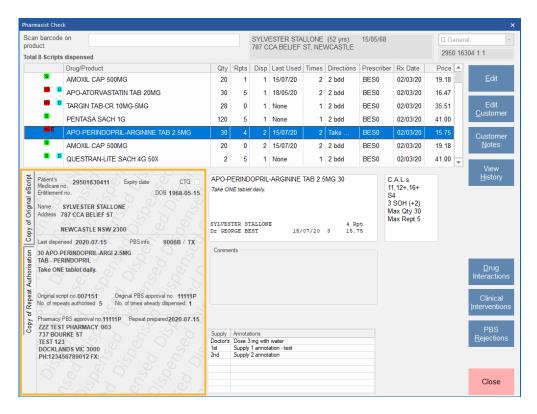
To ensure you are able to continue to dispense eScripts please update to Minfos 6.0.2 prior to 1 October 2020.

If you have not yet done so, please read the following helpful resources on <u>Service Now</u>:

- ePrescribing Readiness Checklist
- ePrescriptions guide
- Pharmacist Maintenance (was previously named Pharmacist Password Management)
- Pharmacist Check screen guide

Pharmacist Check Screen Copy of eScript display

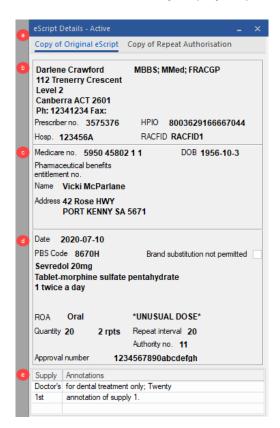
The tabs to switch between the **Copy of the Original eScript** and the **Copy of the Repeat Authorisation** form are now displayed vertically on the left side of the eScript. The eScript also has a watermark '**Dispensed**' indicating the eScript has been dispensed.



eScript Details screen

Copy of Original eScript

The eScript Details screen has been updated to display additional information. The following tables outline the fields that may display, depending on the type of script, in each section.



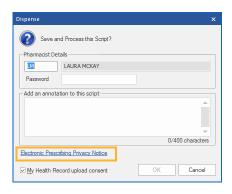
eScript Section	Details		
a. eScript Details	 Status of the script - Active or Dispensed Tabs to navigate between the Copy of Original eScript or Copy of Repeat Authorisation Form 		
b. Prescriber Section	 Prescriber's name, address and phone number Prescriber's qualification Prescriber Number HPI-O of the prescribing organisation Hospital Provider Number (HPN) Residential Aged Care Facility ID (RACF ID) 		
c. Patient Section	 Patient's Medicare card number Patient's date of birth Pharmaceutical benefits entitlement number e.g. Concession/DVA/Entitlement number Patient's name 		

	Patient's	address		
d. Drug Section	 Prescription date Drug PBS Code or 'Private' for private scripts Brand substitution not permitted checkbox Drug name and strength* Form and active ingredient* Directions Route of administration (ROA) If the prescriber has indicated the script is an unusual dose *UNUSUAL DOSE* will display Prescription quantity Repeat quantity Repeat interval Authority Number Streamline Authority Number States authorisation reference number ** * If the name is too long to display on the screen, hover the mouse over the brand name or the active ingredients to display the name in full ** Minfos will reflect the name of this field based on your states legislation i.e. NSW & NT will read as 'Authorisation Number' WA & TAS - 'Authority Number' VIC - 'Warrant Number' VIC - 'Warrant Number' ACT & QLD - 'Approval Number' 			
e. Annotation Section	The disper	notation's displayed first octor's annotation field may display nse (in numbers and words if a con Prescriber is: ACT the words 'for dental treatment only' the words 'for midwifery use only' the words 'for optometry use only'		
	A veterinary practitioner	i. the words 'for animal treatment only'; andii. the species of the animal for which the medicine is to be dispensed; and	only'; more details for a phone order e.g. the species i. In the case of prescription drug for animal use – the owner of the animal; or the	

	iii. if possible, a way of identifying the animal	person acting on behalf of the owner
A podiatrist		the words 'for podiatric treatment only'
Any dispensing annotations		

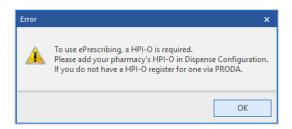
eScript Privacy Notice

A hyperlink to the **Electronic Prescribing Privacy Notice** has been added to the **Dispense Save and Process this Script** window. Click this link to read the privacy notice.



HPI-O check when dispensing an eScripts

When downloading or uploading ePrescriptions, Minfos validates your pharmacies HPI-O. If you do not have your HPI-O saved in the **Dispense Configuration** and attempt to dispense an eScript the following prompt will display:



Click **OK** to close the prompt. The download/upload process will be aborted and you will not be able to dispense the script until a HPI-O has been set up.

To set up your HPI-O, navigate to **Dispense Pro**, click the **Maintenance** menu, select **D. Configuration**, and enter your HPI-O on the Pharmacy tab and click **OK** to save.

If you do not have a HPI-O, register on the PRODA website.

Copy of ePrescription Report

When printing a copy of an ePrescription dispensed in Minfos 6.0.2 onwards, the report will now display all requests and responses from the Prescription Delivery Services.

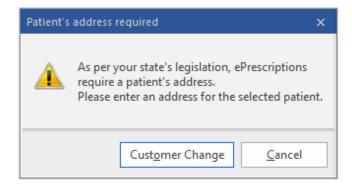
The copy of the ePrescription report will also indicate the time in time + time zone format. All eScripts dispensed in previous versions of Minfos use Coordinated Universal Time (UTC) format.

WA pharmacies – Verification of Script Authenticity automatically set for eScripts

Schedule 8 eScripts will be automatically set as verification type 'Electronic'. Therefore, when dispensing an S8 eScript, the 'Verify Script Authenticity' prompt will not display. For all paper prescriptions, the prompt will still display.

SA pharmacies – Patient address is required for eScripts

As part of the South Australian ePrescription legislation all patients must have address details recorded in their dispensing customer profile. If the patient does not have their street, suburb, state or postcode recorded in Minfos the following prompt will display when saving and processing an eScript.



To add an address:

- 1. Click **Customer Change** to display the Customer Editing window.
- 2. Update the address details, click **OK** to save and close the **Customer Editing** window.
- 3. Then continue to save and process the script.

Click **Cancel** to close the **Patient's address required** prompt. If you do not update the customers address details, you will not be able to save and process the ePrescription.

QLD pharmacies - How to manage 'invalid ePrescriptions'

From, <u>Queensland Health's Electronic Prescribing systems fact sheet</u> - Electronic prescriptions that do not comply with the requirements of the HDPR must not be dispensed (refer to s82 – controlled

drug and s193 – restricted drug) and the dispenser must 'cancel' the prescription and send a notification with the relevant information including any attachments to MC&HTUInvestigations@health.gld.gov.au

In these circumstances, reasonable steps must be taken by the dispenser to ensure the electronic prescription has been processed within the system to effectively remove it from circulation so that it cannot be dispensed; repeats are removed and appropriately annotated.

To remove a prescription from circulation

1. From the **Dispense Form**, scan the eScript barcode into the **Surname** field.

The **Dispense Form** is updated and populated with the eScript details.

2. [Tab] to the Rx Type field and press [5] or click the drop-down and select 5. Private.

Note

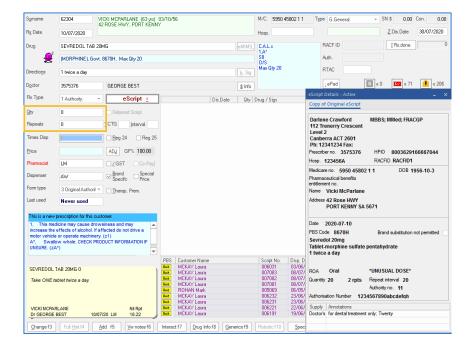
This is to prevent the script from being sent to PBS Online for claiming. If you do not set the script to 'Private' you will receive a PBS Response R 56 - 'The quantity was not provided or the quantity provided is invalid.'

3. **[Tab]** to the **Qty** field and adjust the prescribed quantity to '0' (zero), as you will not be making a supply of the script.

The Cancel this ePrescription? prompt is displayed.

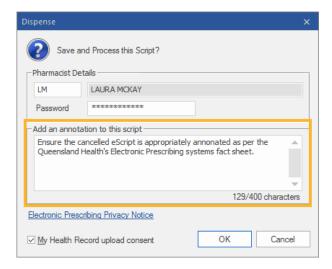


- 4. Remove any remaining repeats to ensure these are removed from circulation and no further supplies are made from the prescription.
 - a. For an Original eScript adjust the number of **Repeats** to '0' (zero)
 - b. For a repeat eScript, adjust the **Repeats** to be the same as the value in the **Times Disp** field.



5. Press [Enter] to save and process the script.

The **Dispense Save and Process this script?** window is displayed.



- 6. Add an annotation, refer to the annotation section of the ePrescriptions guide for more information.
- 7. Click **OK** to save and process the script.
- 8. The script will be at the till with a \$0.00 charge, this will need to be 'rung off' the till. The SOH will not be affected, as the dispensed quantity is zero. This behaviour will be updated in a coming release.

Warning

Once an eScript has been dispensed and cancelled, that is, dispensed with zero in the quantity field; a pharmacist cannot put it back into circulation by editing the eScript and adjusting the quantity from zero. The prescriber will need to issue a new eScript.

NSW & TAS pharmacies - 6 month expiry date on the Repeat Authorisation Form for S4D items

In a recent version of Minfos, we released an enhancement to prompt the 6 month expiry date warning and repeat interval required for restricted drugs as per your states legislation. The script expiry date can be configured to print on **Repeat Authorisation Forms**.

To configure the script expiry date printing on repeat forms:

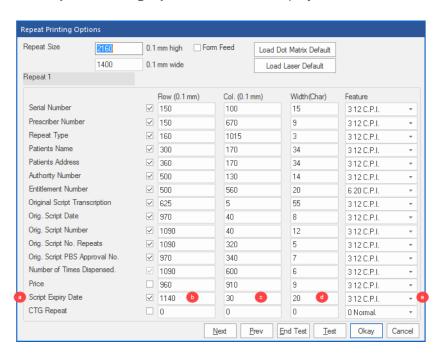
Warning

Changing any settings in the **Repeat Printing Options** will affect how repeats print from **all** workstations. We recommend adjusting this configuration during a 'quiet period' or outside of trading hours. Always take note of any settings before you change any values, to ensure you can easily revert to your previous repeat settings.

From Dispense Pro

1. Click the Maintenance menu and select G. Repeat Options.

The Repeat Printing Options window is displayed.



- a. Check the Script Expiry Date checkbox
- b. Enter the Row (0.1mm) value
- c. Enter the Col. (0.1mm) value
- d. Enter the Width (Char) value
- e. Click the Feature drop down and select 3. 12 C.P.I.
- 2. Click **Okay** to save.

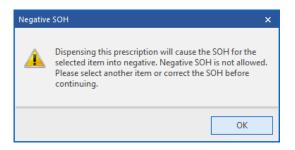
The prescription expiry date will now print on all repeats.

New Dispense configuration for negative stock on hand

There is a new configuration setting that pharmacies can apply in Dispense to prevent dispensing a product where the stock on hand is or will go into negative stock.

By default the configuration setting is selected to **Allow Negative SOH** i.e. no changes to the current workflow; dispensary staff can dispense any product in their database regardless of the stock on hand value.

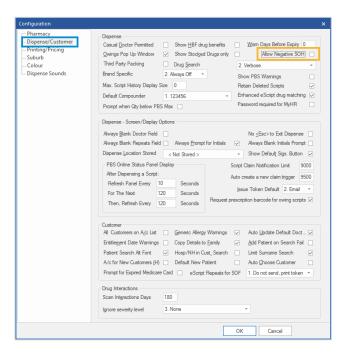
Where the config is unticked to **NOT** allow negative SOH, a prompt will display on the Dispense Form when dispensing a product where the SOH is zero, negative or less than the dispensed quantity:



To change the configuration setting to prevent negative SOH:

From **Dispense Pro**

- 1. Click the Maintenance menu and select D. Configuration.
- 2. Navigate to the **Dispense/Customer** tab.
- 3. Un-check the Allow Negative SOH checkbox.



Dispensary staff will need to either:

- a. Enter the correct stock on hand in Product Maintenance before proceeding with dispensing
- b. Dispense a brand the pharmacy does have in stock

c. Adjust the quantity being dispensed

Note

Committed stock (where the stock has already been dispensed to another customer but not collected) is not available stock.

Resolved issues

Dispense

eScripts can be dispensed when the 'Always Blank Initial Prompt' is enabled in Dispense Configuration.

The Safety Net Contribution will record correctly for a CTG patient when you tab through the Dispense Form.

A Podiatrist with a Reg No. longer than seven digits can be selected in Dispense.

Dispense will no longer print out '1' label when you enter '0' in the "How many labels do you need?" prompt.

In some scenarios, scripts downloaded from a PDS have no Government Code resulting in a PBS Rejection of R53 – The item code provided is invalid. The drug will have to be re-selected manually to fix this error. This has now been resolved and scripts will download with the correct Government Code.

Stock Manager

Minfos will not select the highlighted business when you cancel out of Business Maintenance.

Minfos checks Optimal Stock to order against the current stock on hand when generating an order under TerryWhite Chemmart Buy Better program.

Order Maintenance generates for the TerryWhite Chemmart Buy Better program where the main Business code is not 001.

Buying Deal Information for the TerryWhite Chemmart Buy Better program are displayed correctly after a filter has been applied.

Promotions

Further improvements have been made to Create Order from a Promotion to ensure that all products are included in the order.

Packing

Blister pack foils will no longer print non-packed items multiple times when printing for more than one week.

Robotics

Minfos sends the alternate barcodes to the robotic dispensing system to be delivered when the primary barcode is out of stock.



minfos_support@minfos.com.au 1300 887 418

minfos.com.au symbion.service-now.com





Symbion Pty Ltd Trading as Minfos® ABN 25 000 875 034